

Make A Story

Classroom Ideas





Make it Together

Listen to the story as a class. Discuss and have students retell the events in order and then organise the cards in sequence together.

Put in Sequence

Create groups of 4 or 8 students. Give each student a card (or pair of cards) in a set and have them organise the cards in the correct sequence.

Share Together

Create groups of 4 - 6 students. Have them work as a group to sequence the cards and then share their order with the whole class.

Create Mini Books

Have students sequence the cards and then staple them to create a mini-flip book.

Create Their Own

Have students write their own text to match the images, or draw their own images to match the text, or use the blank cards to write and/or draw.

Put the story in order with the help of the picture clues.




















Put the story in order and then complete the story with the help of the picture clues.



















Colour in the pictures and then complete the story with the help of the picture clues.



















Complete the story with the help of the picture and story clues.



And Pa would not leave behind his Sack of Things.



The trail ends, stopping Agwa and Boosh in their tracks.



Boosh and Agwa realise they aren't following their parents.



Agwah and Boosh decide to try and find Ma and Pa.



In a clearing stood a shabby hut.



Ma would not leave behind her Book of Goings.



The shabby hut crashed down.



Boosh and Agwah realise Ma and Pa are not in the hut.



Complete the story with the help of the picture and story clues.



And Pa would not leave behind his Sack of Things.




The trail ends, stopping Agwa and Boosh in their tracks.



Boosh and Agwa realise they are not tailing their parents.



set out and find Ma and Pa.



In a clearing somewhere, no one saw a shabbily made hut.



Something is amiss, as Ma would not leave behind her Book of Goings.



Unable to bear any weight, the shabby hut crashed.



Boosh and Agwah realise Ma and Pa are not in the hut.



Colour in the pictures, and then complete the story with the help of the picture and story clues.



And Pa would not leave behind his Sack of Things.



The trail ends, stopping Agwa and Boosh in their tracks.



Boosh and Agwa realise they are not tailing their parents.




Agwah and Boosh decide to set out and find Ma and Pa.



In a clearing somewhere, no one saw a shabbily made hut.



Something is amiss, as Ma would not leave behind her Book of Goings.



Unable to bear any weight, the shabby hut crashed.



Boosh and Agwah realise Ma and Pa are not in the hut.



Colour in the pictures and then complete the story with the help of the picture clues.



















Draw pictures to tell the story.

In a clearing somewhere, no one saw a shabbily made hut.

Unable to bear any weight, the shabby hut crashed.

Boosh and Agwah realise Ma and Pa are not in the hut.

Something is amiss, as Ma would not leave behind her Book of Goings.

And Pa would not leave behind his Sack of Things.

Agwah and Boosh decide to set out and find Ma and Pa.

The trail ends, stopping Agwa and Boosh in their tracks.

Boosh and Agwa realise they are not tailing their parents.



Cheat Sheet



In a clearing somewhere, no one saw a shabbily made hut.



Unable to bear any weight, the shabby hut crashed.

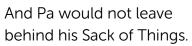


Boosh and Agwah realise Ma and Pa are not in the hut.



Something is amiss, as Ma would not leave behind her Book of Goings.







Agwah and Boosh decide to set out and find Ma and Pa.



The trail ends, stopping Agwa and Boosh in their tracks.



Boosh and Agwa realise they are not tailing their parents.





Please get in touch if you need further details about our Storyverse Activity Packs.

